

Bullion Weekly Technicals

Monday, 16 September 2013

Technical Outlook

Axel Rudolph +44 207 475 5721 axel.rudolph@commerzbank.com



For important disclosure information please see the end of the document.



Technical Outlook

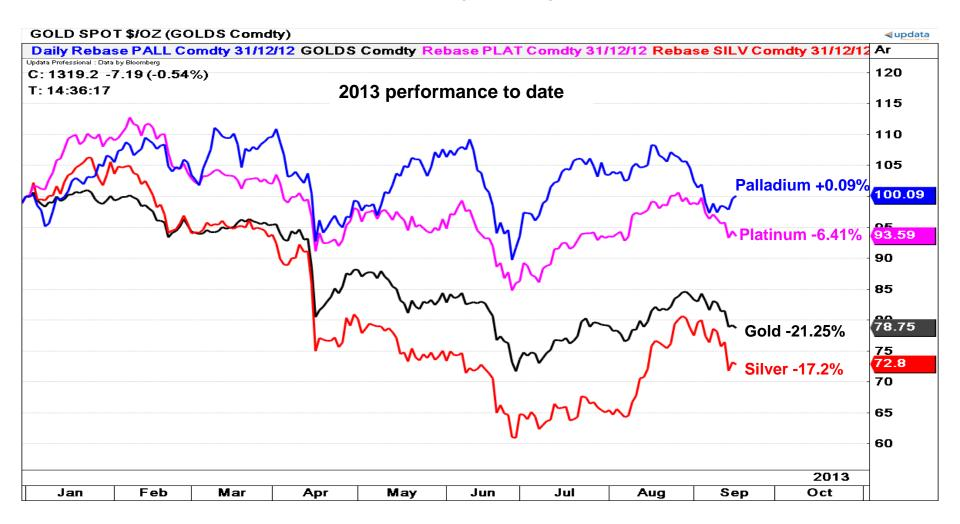
Precious metals, except palladium, are heading lower again and have their 2013 lows in sight

Market	Short term view (1-3 weeks)
Gold:	Our first downside targets have been hit but the 1200/1180 region remains in focus.
Silver:	The silver price should decline further still; we target the 20 region next and then the 18 area.
Gold/Silver Ratio:	Is expected to rise further still and nears the 38.2% Fibonacci retracement at 60.82.
Palladium:	Bounces off the 61.8% Fibonacci retracement at 682.75 but still targets the 630 region.
Platinum:	Dropped to the 50% Fibonacci retracement at 1424.81 but will stay bearish while below 1561.



Gold, Silver, Palladium and Platinum

Precious metals, except palladium, are heading lower again





Gold - Daily Chart

Our first downside targets have been hit but the 1200/1180 region remains in focus

- > In the past couple of weeks the gold price has reasserted its downtrend and has so far hit the 50% retracement of the June-to-August rally at 1307.04 and nearly also the 50% retracement of the 2008-11 advance at 1301.12.
- > Both of these should be fallen through this week with the 1272.56 August low then being targeted.
- > Failure at the 1272.56 August low will confirm that another interim top has been formed.
- > In such a scenario the 1200/1100 region will be back in play as well.
- > Only an unexpected rise above the 1434.05 August peak would void this forecast and target resistance at 1487.62/1488.17 instead.
- > Resistance now comes in around the 1350 level and along the breached support (now resistance) line at 1365.

Support	Resistance	1-Week View	1-Month View
1299.1&1272.6	1350/1365	•	•
1234.4&1208.1	1411.5/1434.1	**	*







Gold - Weekly Chart

Has so far slid back to the 1300 region but still has the 1200/1100 zone in focus

Gold Weekly Chart





Silver - Daily Chart

The silver price should decline further still; we target the 20 region next and then the 18 area

- While silver remains below its 25.15 August high on a daily closing basis our medium term forecast will stay bearish.
- > The precious metal is still expected to head back down to the 20.00 region, having so far dropped to 21.37, the 55 day moving average, which acted as short term support.
- Our bearish view has been confirmed by the decline and daily close below the September 5 low at 23.00.
- Once the early June low and last week's low at 21.37 have been slipped through, the May trough at 20.60 and then the three month support line at 20.07 will be in focus. Once the latter has been breached, the June low at 18.19 will be back in the picture.
- In case of an unexpected daily close above the August peak at 25.15 being seen, the area around the 200 day moving average at 25.75 will be in focus. Such an advance we do not expect to see, however.

Support	Resistance	1-Week View	1-Month View
21.37&20.85/65	23.00&24.22	.	•
20.07&19.13	24.57&25.15	*	*





Silver - Weekly Chart

Comes off the 61.8% Fibonacci retracement at 24.25







Gold/Silver Ratio - Weekly Chart

Is expected to rise further still and nears the 38.2% Fibonacci retracement at 60.82

- > The gold/silver ratio is still rising from its current September low at 57.50 and has so far hit a high of 60.56.
- > Once bettered, the 38.2% Fibonacci retracement of the 2012-13 advance at 60.82 will be in focus and then the April high at 61.73.
- > Further resistance sits at the 62.68 late June low.
- > Slips should find support around the 59.28/22 late August and early September highs.
- > Further support is seen around last week's low at 58.28.
- Only an unexpected drop through the 57.50 current September low would void our short term bullish picture and lead to the 61.8% Fibonacci retracement at 56.82 and the April low at 56.19 being back in play. This is not our preferred scenario, however.

Support	Resistance	1-Week View	1-Month View
59.28/22&58.28	60.56/82		-
57.50&56.82	61.73&62.68		7





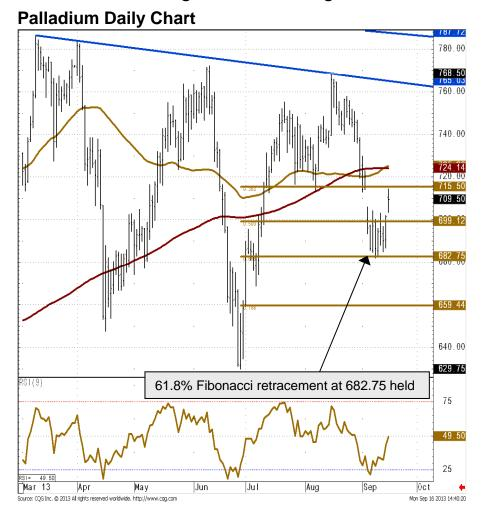


Palladium - Daily Chart

Bounces off the 61.8% Fibonacci retracement at 682.75 but still targets the 630 region

- > Last week palladium bounced off the 61.8% Fibonacci retracement of the June-to-August advance at 682.75 and today managed to close last week's gap and make an intraday high at 714.50.
- > The present minor bounce may already have run its course in which case the 682.75/681.99 zone (61.8% Fibonacci retracement and current September low) will soon be back in the picture and should be slipped through.
- > Even if the bounce were to last a few days longer it should fizzle out between the 200- and 55-day moving averages at 724.15/725.24 and the 733.97 mid-August low. Stronger resistance comes in between the June and July highs at 755.20/772.11. While below here, we will stay bearish.
- > By the end of this year or the beginning of next year the April and June lows at 647.50 and 629.75 should be fallen through with the psychological 600.00 mark then being back in focus.

Support	Resistance	1-Week View	1-Month View
681.99&668.55	724.15/725.24	•	•
659.44&647.50	733.97&748.50	**	*





Palladium - Weekly Chart

Tries to stabilise around the 55 day moving average at 704.38 but continues to look toppish





Platinum - Daily Chart

Dropped to the 50% Fibonacci retracement at 1424.81 but will stay bearish while below 1561

- Over the past few days platinum slid to 1420.50, close to the 50% retracement of the June-to-August rise at 1424.81, before stabilising.
- While the precious metal remains below the 200 day moving average at 1528.75, medium term downside pressure should be maintained with the 1411.50/1392.00 support area being targeted. It consists of the late July lows, the 61.8% Fibonacci retracement of the June-to-August high and the early July high.
- A deeper decline back towards the 1300 region will be confirmed by a slide to below the August low at 1411.50. On its way there the 1370.50 April low will be in sight.
- > We will retain our medium term bearish view while palladium stays below its August high at 1561.00 on a daily chart closing basis. Even if this were to be seen, the 61.8% Fibonacci retracement of the February-to-June decline at 1571.90 and the April peak at 1604.50 should cap.

Support	Resistance	1-Week View	1-Month View
1420.5&1411.5	1493.5&1528.7	•	•
1392.0&1370.5	1545.2&1561.0	*	*

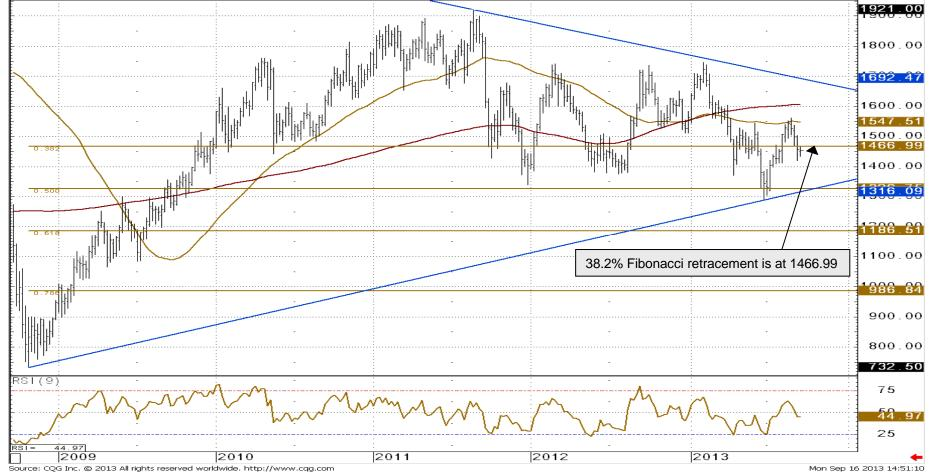




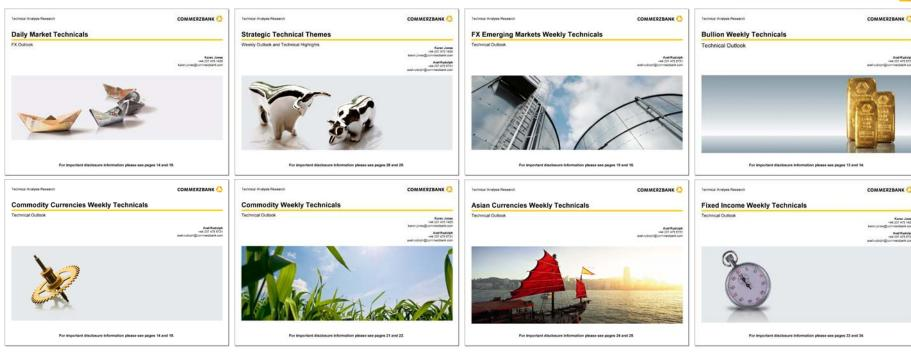
Platinum - Weekly Chart

Slipped below the 38.2% Fibonacci retracement at 1466.99 which now acts as resistance









Other technical analysis reports we publish are:

Monday: Daily Market Technicals (FX), Strategic Technical Themes, FX Emerging Markets Technicals;

Tuesday: Daily Market Technicals (FX);

Wednesday: Daily Market Technicals (FX), Commodity Weekly, Commodity Currencies Weekly Technicals;

Thursday: Daily Market Technicals (FX), Asian Currencies Weekly Technicals, FX Strategy;

Friday: Daily Market Technicals (FX), Fixed Income Weekly Technicals.



Disclaimer

This document has been created and published by the Corporates & Markets division of Commerzbank AG, Frankfurt/Main or Commerzbank's branch offices mentioned in the document. Commerzbank Corporates & Markets is the investment banking division of Commerzbank, integrating research, debt, equities, interest rates and foreign exchange. The author(s) of this report, certify that (a) the views expressed in this report accurately reflect their personal views; and (b) no part of their compensation was, is, or will be directly or indirectly related to the specific recommendation(s) or views expressed by them contained in this document. The analyst(s) named on this report are not registered / qualified as research analysts with FINRA and are not subject to NASD Rule 2711.

Disclaimer

This document is for information purposes only and does not take account of the specific circumstances of any recipient. The information contained herein does not constitute the provision of investment advice. It is not intended to be and should not be construed as a recommendation, offer or solicitation to acquire, or dispose of, any of the financial instruments mentioned in this document and will not form the basis or a part of any contract or commitment whatsoever.

The information in this document is based on data obtained from sources believed by Commerzbank to be reliable and in good faith, but no representations, guarantees or warranties are made by Commerzbank with regard to accuracy, completeness or suitability of the data. The opinions and estimates contained herein reflect the current judgement of the author(s) on the data of this document and are subject to change without notice. The opinions do not necessarily correspond to the opinions of Commerzbank. Commerzbank does not have an obligation to update, modify or amend this document or to otherwise notify a reader thereof in the event that any matter stated herein, or any opinion, projection, forecast or estimate set forth herein, changes or subsequently becomes inaccurate.

The past performance of financial instruments is not indicative of future results. No assurance can be given that any opinion described herein would yield favourable investment results. Any forecasts discussed in this document may not be achieved due to multiple risk factors including without limitation market volatility, sector volatility, corporate actions, the unavailability of complete and accurate information and/or the subsequent transpiration that underlying assumptions made by Commerzbank or by other sources relied upon in the document were inapposite.

Neither Commerzbank nor any of its respective directors, officers or employees accepts any responsibility or liability whatsoever for any expense, loss or damages arising out of or in any way connected with the use of all or any part of this document.

Commerzbank may provide hyperlinks to websites of entities mentioned in this document, however the inclusion of a link does not imply that Commerzbank endorses, recommends or approves any material on the linked page or accessible from it. Commerzbank does not accept responsibility whatsoever for any such material, nor for any consequences of its use.

This document is for the use of the addressees only and may not be reproduced, redistributed or passed on to any other person or published, in whole or in part, for any purpose, without the prior, written consent of Commerzbank. The manner of distributing this document may be restricted by law or regulation in certain countries, including the United States. Persons into whose possession this document may come are required to inform themselves about and to observe such restrictions. By accepting this document, a recipient hereof agrees to be bound by the foregoing limitations



Disclaimer (contd.)

Additional notes to readers in the following countries:

Germany: Commerzbank AG is registered in the Commercial Register at Amtsgericht Frankfurt under the number HRB 32000. Commerzbank AG is supervised by the German regulator Bundesanstalt für Finanzdienstleistungsaufsicht (BaFin), Marie-Curie-Strasse 24-28, 60439 Frankfurt am Main, Germany.

United Kingdom: This document has been issued or approved for issue in the United Kingdom by Commerzbank AG, London Branch is authorised by Bundesanstalt für Finanzdienstleistungsaufsicht (BaFin) and subject to limited regulation by the Financial Conduct Authority and Prudential Regulation Authority. Details on the extent of our regulation by the Financial Conduct Authority and Prudential Regulation Authority are available from us on request. This document is directed exclusively to eligible counterparties and professional clients. It is not directed to retail clients. No persons other than an eligible counterparty or a professional client should read or rely on any information in this document. Commerzbank AG, London Branch does not deal for or advise or otherwise offer any investment services to retail

United States: This document has been approved for distribution in the US under applicable US law by Commerz Markets LLC ("Commerz Markets"), a wholly owned subsidiary of Commerzbank AG and a US registered broker-dealer. Any securities transaction by US persons must be effected with Commerz Markets. Under applicable US law: information regarding clients of Commerz Markets may be distributed to other companies within the Commerzbank group. This report is intended for distribution in the United States solely to "institutional investors" and "major U.S. institutional investors," as defined in Rule 15a-6 under the Securities Exchange Act of 1934. Commerz Markets is a member of FINRA and SIPC.

Canada: The information contained herein is not, and under no circumstances is to be construed as, a prospectus, an advertisement, a public offering, an offer to sell securities described herein, solicitation of an offer to buy securities described herein, in Canada or any province or territory thereof. Any offer or sale of the securities described herein in Canada will be made only under an exemption from the requirements to file a prospectus with the relevant Canadian securities regulators and only by a dealer properly registered under applicable securities laws or, alternatively, pursuant to an exemption from the dealer registration requirement in the relevant province or territory of Canada in which such offer or sale is made. Under no circumstances is the information contained herein to be construed as investment advice in any province or territory of Canada and is not tailored to the needs of the recipient. In Canada, the information contained herein is intended solely for distribution to Permitted Clients (as such term is defined in National Instrument 31-103) with whom Commerz Markets LLC deals pursuant to the international dealer exemption. To the extent that the information contained herein references securities of an issuer incorporated, formed or created under the laws of Canada or a province or territory of Canada, any trades in such securities may not be conducted through Commerz Markets LLC. No securities commission or similar regulatory authority in Canada has reviewed or in any way passed upon these materials, the information contained herein or the merits of the securities described herein and any representation to the contrary is an offence.

European Economic Area: Where this document has been produced by a legal entity outside of the EEA, the document has been re-issued by Commerzbank AG, London Branch for distribution into the EEA.

Singapore: This document is furnished in Singapore by Commerzbank AG, Singapore branch. It may only be received in Singapore by an institutional investor as defined in section 4A of the Securities and Futures Act, Chapter 289 of Singapore ("SFA") pursuant to section 274 of the SFA.

Hong Kong: This document is furnished in Hong Kong by Commerzbank AG, Hong Kong Branch, and may only be received in Hong Kong by 'professional investors' within the meaning of Schedule 1 of the Securities and Futures Ordinance (Cap.571) of Hong Kong and any rules made there under.

Japan: Commerzbank AG. Tokyo Branch is responsible for the distribution of Research in Japan. Commerzbank AG. Tokyo Branch is regulated by the Japanese Financial Services Agency (FSA).

Australia: Commerzbank AG does not hold an Australian financial services licence. This document is being distributed in Australia to wholesale customers pursuant to an Australian financial services licence exemption for Commerzbank AG under Class Order 04/1313. Commerzbank AG is regulated by Bundesanstalt für Finanzdienstleistungsaufsicht (BaFin) under the laws of Germany which differ from Australian laws.

© Commerzbank AG 2013. All rights reserved. Version 9.14

Commerzbank Corporates & Markets					
Frankfurt	London	New York	Singapore Branch	Hong Kong Branch	
Commerzbank AG	Commerzbank AG	Commerz Markets LLC	Commerzbank AG	Commerzbank AG	
	London Branch				
DLZ - Gebäude 2, Händlerhaus	PO BOX 52715	2 World Financial Center,	71 Robinson Road, #12-01	29/F, Two IFC 8	
Mainzer Landstraße 153	30 Gresham Street	31st floor	Singapore 068895	Finance Street Central	
60327 Frankfurt	London, EC2P 2XY	New York,		Hong Kong	
		NY 10020-1050		• •	
Tel: + 49 69 136 21200	Tel: + 44 207 623 8000	Tel: + 1 212 703 4000	Tel: +65 631 10000	Tel: +852 3988 0988	



Karen Jones Head of FICC Technical Analysis

Tel. +44 207 475 1425

Mail karen.jones@commerzbank.com

Axel Rudolph Senior Technical Analyst

Tel. +44 207 475 5721

Mail axel.rudolph@commerzbank.com

Zentrale Kaiserplatz Frankfurt am Main www.commerzbank.de

Postfachanschrift 60261 Frankfurt am Main Tel. +49 (0)69 / 136-20

Mail info@commerzbank.com